NARAYANRAO KALE SMRUTI MODEL COLLEGE

(Arts, Commerce & Science)

Karanja (GH.)-442203. Tah. Karanja (Ghadge), Dist.- Wardha

email: principalnksmck@gmail.com/nksmigac@gmail.com web: ww

web: www.nksmcollegekaranja.com

Mobile: 9423421639, 9765975847

Criterion – I

1.4.1

FEEDBACK ANALYSIS AND ACTION TAKEN REPORT

- 1) Employee Feedback
 - 2) Parent Feedback
 - 3) Alumni Feedback
 - 4) Student Feedback
- 5)) Teacher (Faculty) Feedback

FEEDBACK ANALYSIS AND ACTION TAKEN REPORT

ON

EMPLOYEE

2018-19

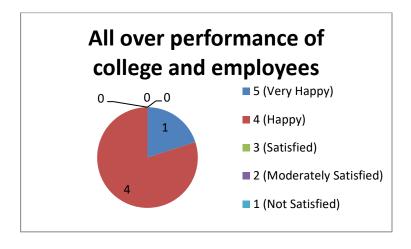
T0

2023-24

1) Employee Feedback Analysis Report 2018-19

Total 5 employees were selected randomly for to fill the employee feedback and 5 feedback forms were used for analysis of employee feedback report. Following parameters are used for feedback collection. The employees' feedback form was taken for year 2018-19. Rating was done by employees with following marking system for each question with scale of 1 – Not satisfied, 2 – moderately satisfied, 3 - satisfied, 4 - happy, 5 - very happy. From these parameters feedback analysis was done and feedback analysis report forwarded to concerning authority for further process.

Parameters	5 (Very	4	3	2	1
1 0202775 1322	Happy)	(Happy)	(Satisfied)	(Moderately	(Not
	TTUPPJ/	(11477)	(244151104)	Satisfied)	Satisfied)
1. Are you satisfied with the	4	1	0	0	0
progress of college during the year			-		
2. Are you satisfied with working of	1	4	0	0	0
college in direction of students					
development					
3. Are you satisfied with the social	2	3	0	0	0
activities conducted by college through					
NSS					
4. Are you satisfied with the Sports	1	3	1	0	0
activity and students participation					
5. Your opinion about the facilities for	1	3	1	0	0
students Sports, Canteen, Hostel etc.					
6. Are you satisfied with the	0	5	0	0	0
Classrooms, laboratories, common					
room, water supply, facility and					
maintenance					
7. Opinion about Management /	3	2	0	0	0
Leadership Quality of employee					
8. Are you satisfied with the Library	4	1	0	0	0
facility and service in college					
9. Are you satisfied with the results of	4	1	0	0	0
students in university examinations					
10. All over performance of college and	4	1	0	0	0
employees					
Total number of employers for					
feedback – 5 each year					



Analysis for Employee feedback

80 % employee very happy and 20 % happy with the progress of college. About 20 % employee very happy and 80 % happy with working of college in direction of student development. About 20 % employee very happy and 80 % are happy with the social activities conducted by college through NSS. About 40 % employee very happy and 60 % are happy the Sports activity and students participation. About 20 % employee very happy, 60 % are happy and 20 % satisfied about the facilities for students Sports, Canteen, Hostel. 100 % employee very happy with the classrooms, laboratories, common room, water supply, facility and maintenance. About 60 % employee very happy and 40 % are happy with management and leadership quality. 80 % employee very happy and 20 % happy with the results of students in university examinations. 80 % employee very happy and 20 % happy with the overall performance of college. Demand were done by employee to fulfill the vacant seats and CHB.

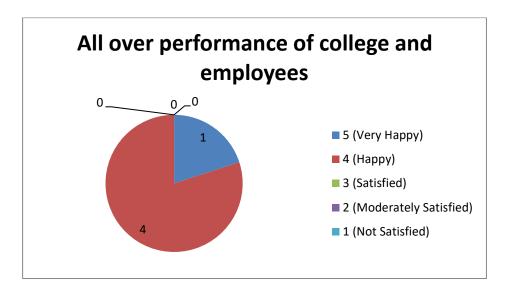
Action Taken Report

All the above points were discussed thoroughly in the staff meeting and LMC meeting and unanimously decision were made to recruit vacant post of teacher, if needed or CHB lectures should be appointed to meet the temporary need.

Employee Feedback Analysis Report 2019-20

Total 5 employees were selected randomly for to fill the employee feedback and 5 feedback forms were used for analysis of employee feedback report. Following parameters are used for feedback collection. The employees' feedback form was taken for year 2019-20. Rating was done by employees with following marking system for each question with scale of 1 – Not satisfied, 2 – moderately satisfied, 3 - satisfied, 4 - happy, 5 - very happy. From these parameters feedback analysis was done and feedback analysis report forwarded to concerning authority for further process.

Parameters	5	4	3	2	1
	(Very	(Happy	(Satisfied	(Moderate	(Not
	Нарру))	ly	Satisfied)
)			Satisfied)	
1. Are you satisfied with the progress of college during the year	4	1	0	0	0
2. Are you satisfied with working of college in direction of students development	1	4	0	0	0
3. Are you satisfied with the social activities conducted by college through NSS	3	2	0	0	0
4. Are you satisfied with the Sports activity and students participation	1	4	0	0	0
5. Your opinion about the facilities for students Sports, Canteen, Hostel etc.	4	1	0	0	0
6. Are you satisfied with the Classrooms, laboratories, common room, water supply, facility and maintenance	2	3	0	0	0
7. Opinion about Management / Leadership Quality of employee	1	4	0	0	0
8. Are you satisfied with the Library facility and service in college	1	4	0	0	0
9. Are you satisfied with the results of students in university examinations	0	5	0	0	0
10. All over performance of college and employees	1	4	0	0	0
Total number of employers for feedback – 5					
each year					



Analysis for Employee feedback

The employees' feedback form was taken from the year 2019-20. About 80 % employee very happy and 20 % happy with the progress of college. About 20 % employee very happy and 80 % happy with working of college in direction of student development. About 60 % employee very happy and 40 % are happy with the social activities conducted by college through NSS. About 20 % employee very happy and 80 % are happy the Sports activity and students participation. About 80 % employee very happy, 20 % are happy about the facilities for students Sports, Canteen, Hostel. 40 % employee very happy and 60 % happy with the classrooms, laboratories, common room, water supply, facility and maintenance. About 20 % employee very happy and 80 % are happy with management and leadership quality. . 20 % employee very happy and 80 % happy with library facility and service in college. 100% employee very happy with the results of students in university examinations. 20 % employee very happy and 80 % happy with the overall performance of college. Demand were made by employee to increase printing and Xerox facility in college.

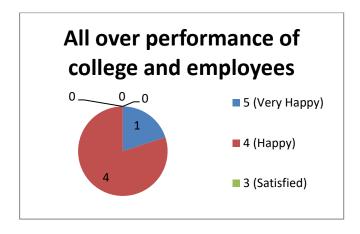
Action Taken Report

All the above points were discussed thoroughly in the staff meeting, IQAC meeting and LMC meeting and unanimously decision were made to increase printing and Xerox facility in college.

Employee Feedback Analysis Report 2020-21

Total 5 employees were selected randomly for to fill the employee feedback and 5 feedback forms were used for analysis of employee feedback report. Following parameters are used for feedback collection. The employees' feedback form was taken from the year 2018-19. Rating was done by employees with following marking system for each question with scale of 1 – Not satisfied, 2 – moderately satisfied, 3 - satisfied, 4 - happy, 5 - very happy. From these parameters feedback analysis was done and feedback analysis report forwarded to concerning authority for further process.

Parameters	5	4	3	2	1
	(Very	(Happy)	(Satisfied)	(Moderately	(Not
	Happy)	(112)		Satisfied)	Satisfied)
1. Are you satisfied with the progress of	5	0	0	0	0
college during the year					
2. Are you satisfied with working of	3	2	0	0	0
college in direction of students					
development					
3. Are you satisfied with the social	2	3	0	0	0
activities conducted by college through NSS					
4. Are you satisfied with the Sports activity	0	5	0	0	0
and students participation					
5. Your opinion about the facilities for	1	4	0	0	0
students Sports, Canteen, Hostel etc.					
6. Are you satisfied with the Classrooms,	1	4	0	0	0
laboratories, common room, water					
supply, facility and maintenance					
7. Opinion about Management /	1	4	0	0	0
Leadership Quality of employee					
8. Are you satisfied with the Library	2	3	0	0	0
facility and service in college					
9. Are you satisfied with the results of	1	4	0	0	0
students in university examinations					
10. All over performance of college and	1	4	0	0	0
employees					
Total number of employers for feedback					
-5 each year					



Analysis for Employee feedback

The employees' feedback form was taken for year 2020-21. About 100 % employee very happy with the progress of college. About 60 % employee very happy and 40 % happy with working of college in direction of student development. About 40 % employee very happy and 60 % are happy with the social activities conducted by college through NSS. About 100 % employee very happy with sports activity and students participation. About 20 % employee very happy, 80 % are happy about the facilities for students Sports, Canteen, Hostel. 20 % employee very happy and 80 % happy with the classrooms, laboratories, common room, water supply, facility and maintenance. About 20 % employee very happy and 80 % are happy with management and leadership quality. 20 % employee very happy and 80 % happy with library facility and service in college. 40 % employee very happy and 60 % happy with the results of students in university examinations. 20 % employee very happy and 80 % happy with the overall performance of college. employees were agreed to freedom to student to choose the subject, innovative and novelty courses. The employees suggested improvements with latest infrastructure, laptops and latest software for smooth conduction of office work.

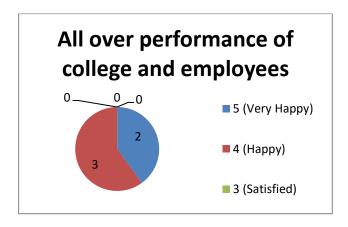
Action Taken Report

All the above points were discussed thoroughly in the staff meeting and LMC meeting and unanimously decision were made freedom to student to choose the subject, innovative and novelty courses. The employees suggested improvements with latest infrastructure, laptops and latest software for smooth conduction of office work was done.

Employee Feedback Analysis Report 2021-22

Total 5 employees were selected randomly for to fill the employee feedback and 5 feedback forms were used for analysis of employee feedback report. Following parameters are used for feedback collection. The employees' feedback form was taken from the year 2018-19. Rating was done by employees with following marking system for each question with scale of 1 – Not satisfied, 2 – moderately satisfied, 3 - satisfied, 4 - happy, 5 - very happy. From these parameters feedback analysis was done and feedback analysis report forwarded to concerning authority for further process.

Parameters	5	4	3	2	1
	(Very	(Happy)	(Satisfied)	(Moderatel	(Not
	Happy			y Satisfied)	Satisfied
))
1. Are you satisfied with the progress of	4	1	0	0	0
college during the year					
2. Are you satisfied with working of	1	4	0	0	0
college in direction of students					
development					
3. Are you satisfied with the social	1	4	0	0	0
activities conducted by college through					
NSS					
4. Are you satisfied with the Sports activity	1	4	0	0	0
and students participation					
5. Your opinion about the facilities for	1	4	0	0	0
students Sports, Canteen, Hostel etc.					
6. Are you satisfied with the Classrooms,	1	4	0	0	0
laboratories, common room, water					
supply, facility and maintenance					
7. Opinion about Management / Leadership	2	3	0	0	0
Quality of employee		4			0
8. Are you satisfied with the Library	1	4	0	0	0
facility and service in college		4			0
9. Are you satisfied with the results of	1	4	0	0	0
students in university examinations	2	2			0
10. All over performance of college and	2	3	0	0	0
employees					
Total number of employers for feedback					
– 5 each year					



Analysis for Employee feedback

The employees' feedback form was taken for year 2021-22. About 80 % employee very happy and 20 % employee happy with the progress of college. About 20 % employee very happy and 80 % happy with working of college in direction of student development. About 20 % employee very happy and 80 % are happy with the social activities conducted by college through NSS. About 20 % employee very happy and 80 % are happy with sports activity and students participation. About 20 % employee very happy, 80 % are happy about the facilities for students Sports, Canteen, Hostel. 20 % employee very happy and 80 % happy with the classrooms, laboratories, common room, water supply, facility and maintenance. About 40 % employee very happy and 60 % are happy with management and leadership quality. 20 % employee very happy and 80 % happy with library facility and service in college. 20 % employee very happy and 80 % happy with the results of students in university examinations. 40 % employee very happy and 60 % happy with the overall performance of college. employees were agreed to freedom to student to choose the subject, innovative and novelty courses. The employees suggested improvements with latest infrastructure, laptops and latest software for smooth conduction of office work.

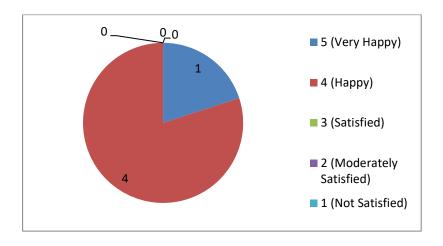
Action Taken Report

All the above points were discussed thoroughly in the staff meeting and LMC meeting and unanimously decision were made on improvements with latest infrastructure, laptops and latest software for smooth conduction of office work.

Employee Feedback Analysis Report 2022-23

Total 5 employees were selected randomly for to fill the employee feedback and 5 feedback forms were used for analysis of employee feedback report. Following parameters are used for feedback collection. The employees' feedback form was taken for year 2022-23. Rating was done by employees with following marking system for each question with scale of 1 – Not satisfied, 2 – moderately satisfied, 3 - satisfied, 4 - happy, 5 - very happy. From these parameters feedback analysis was done and feedback analysis report forwarded to concerning authority for further process.

Parameters	5	4	3	2	1
	(Very	(Happy)	(Satisfied)	(Moderately	(Not
	Happy)	(117)	(Satisfied)	Satisfied)
1. Are you satisfied with the progress of	1	4	0	0	0
college during the year					
2. Are you satisfied with working of	1	4	0	0	0
college in direction of students					
development					
3. Are you satisfied with the social	1	4	0	0	0
activities conducted by college					
through NSS					
4. Are you satisfied with the Sports		4	1	0	0
activity and students participation					
5. Your opinion about the facilities for	2	3	0	0	0
students Sports, Canteen, Hostel etc.					
6. Are you satisfied with the	0	4	1	0	0
Classrooms, laboratories, common					
room, water supply, facility and					
maintenance					_
7. Opinion about Management /	1	4	0	0	0
Leadership Quality of employee					_
8. Are you satisfied with the Library	1	4	0	0	0
facility and service in college					
9. Are you satisfied with the results of	0	5	0	0	0
students in university examinations					
10. All over performance of college and	1	4	0	0	0
employees					
Total number of employers for					
feedback – 5 each year					



Analysis for Employee feedback

The employees' feedback form was taken for year 2022-23. About 20 % employee very happy and 80 % employee happy with the progress of college. About 20 % employee very happy and 80 % happy with working of college in direction of student development. About 20 % employee very happy and 80 % are happy with the social activities conducted by college through NSS. About 80 % employee happy and 20 % are satisfied with sports activity and students participation. About 40 % employee very happy, 60 % are happy about the facilities for students Sports, Canteen, Hostel. 80 % employee happy and 20 % satisfied with the classrooms, laboratories, common room, water supply, facility and maintenance. About 20 % employee very happy and 80 % are happy with management and leadership quality. 20 % employee very happy and 80 % happy with library facility and service in college. 100 % employee happy with the results of students in university examinations. 20 % employee very happy and 80 % happy with the overall performance of college. Employees were agreed to freedom to student to choose the subject, innovative and novelty courses. The employees suggested improvements with latest infrastructure.

Action Taken Report

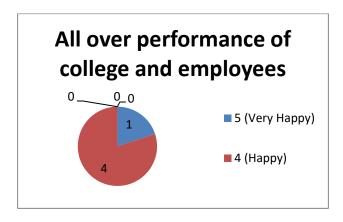
All the above points were discussed thoroughly in the staff meeting and LMC meeting and unanimously decision were made to freedom to student to choose the subject, innovative and novelty courses and improvements with latest infrastructure.

Employee Feedback Analysis Report 2023-24

Total 5 employees were selected randomly for to fill the employee feedback and 5 feedback forms were used for analysis of employee feedback report. Following parameters are used for feedback collection. The employees' feedback form was taken for the year 2023-24. Rating was done by employees with following marking system for each question with scale of 1 – Not satisfied, 2 – moderately satisfied, 3 - satisfied, 4 - happy, 5 - very happy. From these parameters feedback analysis was done and feedback analysis report forwarded to concerning authority for further process.

Parameters	5	4	3	2	1
	(Very	(Happy)	(Satisfied)	(Moderately	(Not
	Happy)			Satisfied)	Satisfied)
1. Are you satisfied with the progress of	3	2	0	0	0
college during the year					
2. Are you satisfied with working of college	5	0	0	0	0
in direction of students development					
3. Are you satisfied with the social	1	4	0	0	0
activities conducted by college through					
NSS					
4. Are you satisfied with the Sports activity	1	4	0	0	0
and students participation					
5. Your opinion about the facilities for	0	5	0	0	0
students Sports, Canteen, Hostel etc.					
6. Are you satisfied with the Classrooms,	1	4	0	0	0
laboratories, common room, water					
supply, facility and maintenance					
7. Opinion about Management / Leadership	1	4	0	0	0
Quality of employee					
8. Are you satisfied with the Library facility	0	5	0	0	0
and service in college					
9. Are you satisfied with the results of	0	5	0	0	0
students in university examinations					
10. All over performance of college and	1	4	0	0	0
employees					

Total number of employers for feedback – 5 each year



Analysis for Employee feedback

The employees' feedback form was taken from the year 2023-24. About 60 % employee very happy and 40 % employee happy with the progress of college. About 100 % employee very happy with working of college in direction of student development. About 20 % employee very happy and 80 % are happy with the social activities conducted by college through NSS. About 20 % employee very happy and 80 % are happy with sports activity and students participation. About 100 % employee happy with the facilities for students on Sports, Canteen, Hostel. 20 % employee very happy and 80 % happy with the classrooms, laboratories, common room, water supply, facility and maintenance. About 20 % employee very happy and 80 % are happy with management and leadership quality. 100 % employee happy with library facility and service in college. 100 % employee very happy with the results of students in university examinations. 20 % employee very happy and 80 % happy with the overall performance of college. Employee suggested for to run innovative and novelty courses. The employees suggested improvements with latest infrastructure, laptops and latest software for smooth conduction of office work.

Action Taken Report

All the above points were discussed thoroughly in the staff meeting and LMC meeting and unanimously decision were made on Employee suggestion for to run innovative and novelty courses. The employees suggested improvements were done with latest infrastructure, laptops and latest software for smooth conduction of office work.

FEEDBACK ANALYSIS AND ACTION TAKEN REPORT

ON

PARENT

2018-19

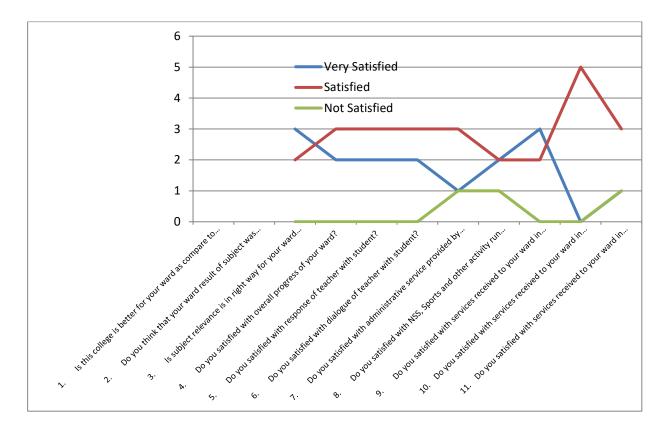
T0

2023-24

Parents Feedback Analysis Report 2018-19

For parent feedback total 10 parents were selected for to fill the feedback form out which 5 feedback forms is taken for to prepare analysis report. The following parameters are used in feedback. Three option were given for tick in each parameter in feedback form first is for very satisfied, second for satisfied and third for not satisfied from this the analysis was done and analysis report forwarded to concerning authority for further process.

Parameters		Very	Satisfied	Not
		Satisfied		Satisfied
1. Is this	college is better for your ward as compare to other	1	4	0
colleges	3?			
2. Do you	think that your ward result of subject was fulfilled?	2	3	0
3. Is subje	ct relevance is in right way for your ward progress?	1	4	0
4. Do you	satisfied with overall progress of your ward?	4	1	0
5. Do you	satisfied with response of teacher with student?	1	4	0
6. Do you	satisfied with dialogue of teacher with student?	1	4	0
7. Do you	satisfied with administrative service provided by	1	4	0
college'	?			
8. Do you	satisfied with NSS, Sports and other activity run by	3	2	0
college	for your ward?			
9. Do you	satisfied with services received to your ward in	0	1	4
hostel?				
10. Do you	satisfied with services received to your ward in	1	4	0
Library	?			
11. Do you	satisfied with services received to your ward in	0	5	0
college	canteen?			



Analysis for Parents Feedback

The parents' feedback form was taken for year 2018-19. According to questionnaire, 20 % parent are very satisfied and 80 % parent are satisfied that this college is better for their ward as compare to other college in area. 40 % very satisfied and 60 % parent was satisfied with result of their ward. 20 and 80 % parent were very satisfied and satisfied respectively for relevance is in right way for their ward progress. 80 % very satisfied and 20 % parent were satisfied with overall progress of their ward. 20 % parents are very satisfied and 80 % parents are satisfied for response of teacher with student. 20 % parents are very satisfied and 80 are satisfied with administrative services provided by college. 60 % parents are very satisfied and 40 are satisfied with NSS, sports and other activity run by college. 20 % satisfied and 80 % not satisfied with services received for hostel. 60 % parents are very satisfied and 40 are satisfied with services received for hostel. 60 % parents are very satisfied and 40 are satisfied with services received for encourage student to explore careers that align with their natural skills increase communication and English speaking.

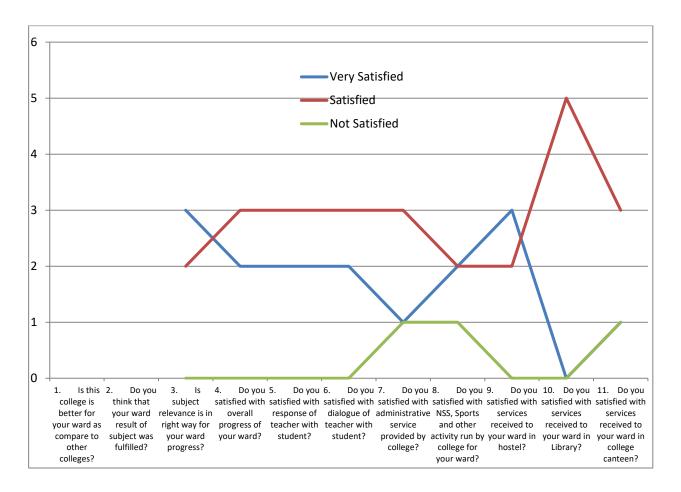
Action Taken Report

These points were discussed in the monthly staff meetings thoroughly. It has been decided that this analysis of points kept before IQAC also we kept before LMC for appropriate action. new courses on communication English was stared and instructions were given to placement and guidance cell of college to take programs regarding this.

Parents Feedback Analysis Report 2019—20

For parent feedback total 10 parents were selected for to fill the feedback form out which 5 feedback forms are taken for to prepare analysis report. The following parameters are used in feedback. Three option were given for tick in each parameter in feedback form first is for very satisfied, second for satisfied and third for not satisfied from this the analysis was done and analysis report forwarded to concerning authority for further process. For subject relevance is in right way for their ward progress

Parameters	Very	Satisfied	Not
	Satisfied		Satisfied
1. Is this college is better for your ward as compare to other colleges?	0	5	0
2. Do you think that your ward result of subject was fulfilled?	2	3	0
3. Is subject relevance is in right way for your ward progress?	0	5	0
4. Do you satisfied with overall progress of your ward?	1	4	0
5. Do you satisfied with response of teacher with student?	0	5	0
6. Do you satisfied with dialogue of teacher with student?	3	2	0
7. Do you satisfied with administrative service provided by college?	1	4	0
8. Do you satisfied with NSS, Sports and other activity run by college for your ward?	1	4	0
9. Do you satisfied with services received to your ward in hostel?	0	1	4
10. Do you satisfied with services received to your ward in Library?	0	5	0
11. Do you satisfied with services received to your ward in college canteen?	0	5	0
Total number of parents for feedback taken- 10 Total number of parent feedback taken for Analysis=05			



Analysis for Parents Feedback

The parents' feedback form was taken for year 2019-20. According to questionnaire, 100 % parent are very satisfied that this college is better for their ward as compare to other college in area. 40 % very satisfied and 60 % parent was satisfied with result of their ward. 100 % parent were very satisfied for relevance is in right way for their ward progress. 80 % very satisfied and 20 % parent were satisfied with overall progress of their ward. 100 % parents are satisfied for response of teacher with student. 20 % parents are very satisfied and 80 are satisfied with administrative services provided by college. 20 % parents are very satisfied and 80 are satisfied with NSS, sports and other activity run by college. 20 % satisfied and 80 % not satisfied with services received for hostel. 100 % satisfied with services received from library. 100 % parents are satisfied with services received by canteen. Also parent suggested to start new value added course so that student and get job or self-employment

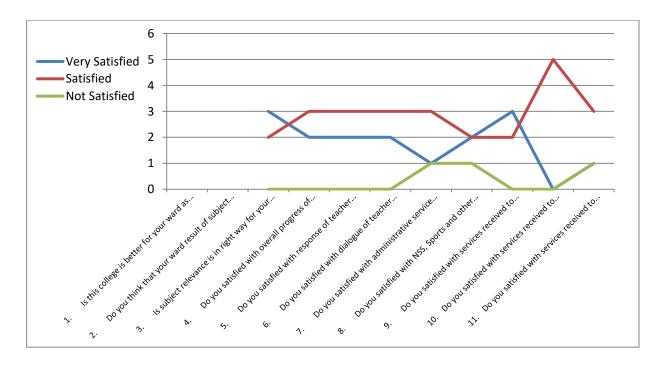
Action Taken Report

These points were discussed in the monthly staff meetings thoroughly. It has been decided that this analysis of points kept before IQAC also we kept before LMC for appropriate action. Instruction was given from the authority to start new valued added courses.

Parents Feedback Analysis Report 2020-21

For parent feedback total 10 parents were selected for to fill the feedback form out which 5 feedback forms are taken for to prepare analysis report. The following parameters are used in feedback. Three option were given for tick in each parameter in feedback form first is for very satisfied, second for satisfied and third for not satisfied from this the analysis was done and analysis report forwarded to concerning authority for further process.

Parameters	Very	Satisfied	Not
	Satisfied		Satisfied
1. Is this college is better for your ward as compare to other colleges?	0	5	0
2. Do you think that your ward result of subject was fulfilled?	1	4	0
3. Is subject relevance is in right way for your ward progress?	1	4	0
4. Do you satisfied with overall progress of your ward?	0	5	0
5. Do you satisfied with response of teacher with student?	1	4	0
6. Do you satisfied with dialogue of teacher with student?	1	4	0
7. Do you satisfied with administrative service provided by college?	0	5	0
8. Do you satisfied with NSS, Sports and other activity run by college for your ward?	1	4	0
9. Do you satisfied with services received to your ward in hostel?	0	1	4
10. Do you satisfied with services received to your ward in Library?	0	5	0
11. Do you satisfied with services received to your ward in college canteen?	0	5	0



Analysis for Parents Feedback

The parents' feedback form was taken for year 2020-21. According to questionnaire, 100 % parent are satisfied that this college is better for their ward as compare to other college in area. 20 % very satisfied and 80 % parent was satisfied with result of their ward. 20 and 80 % parent were very satisfied and satisfied respectively for subject relevance is in right way for their ward progress. 100 % parent were satisfied with overall progress of their ward. 20 % parents are very satisfied and 80 % parents are satisfied for response of teacher with student. 100 % parents are satisfied with administrative services provided by college. 20 % parents are very satisfied and 80 are satisfied with NSS, sports and other activity run by college. 20 % satisfied and 80 % not satisfied with services received for hostel. 100 % parents are satisfied with services received from library. 100 % parents are satisfied with services received by canteen. Parent emphasize to increase valuable soft skills like leadership, communication, or teamwork displayed in extracurricular activities or volunteer work. These skills are crucial for success in any career.

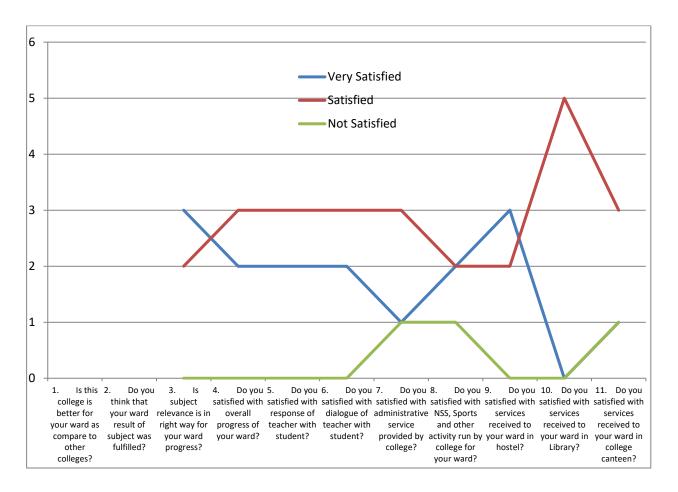
Action Taken Report

These points were discussed in the monthly staff meetings thoroughly. It has been decided that this analysis of points kept before IQAC also we kept before LMC for appropriate action. Instructions were given by authority to take programs for increase valuable soft skills like leadership, communication, or teamwork displayed in extracurricular activities or volunteer work which skills are crucial for success in any career.

Parents Feedback Analysis Report 2021-22

For parent feedback total 10 parents were selected for to fill the feedback form out which 5 feedback forms is taken for to prepare analysis report. The following parameters are used in feedback. Three option were given for tick in each parameter in feedback form first is for very satisfied, second for satisfied and third for not satisfied from this the analysis was done and analysis report forwarded to concerning authority for further process.

Parameters	Very	Satisfied	Not
	Satisfied		Satisfied
1. Is this college is better for your ward as compare to		2	0
other colleges?	3		
2. Do you think that your ward result of subject was	0	5	0
fulfilled?			
3. Is subject relevance is in right way for your ward	1	4	0
progress?			
4. Do you satisfied with overall progress of your ward?	2	3	0
5. Do you satisfied with response of teacher with student?	1	4	0
6. Do you satisfied with dialogue of teacher with student?	1	4	0
7. Do you satisfied with administrative service provided by	1	4	0
college?			
8. Do you satisfied with NSS, Sports and other activity run	1	4	0
by college for your ward?			
9. Do you satisfied with services received to your ward in	0	1	4
hostel?			
10. Do you satisfied with services received to your ward in	2	3	0
Library?			
11. Do you satisfied with services received to your ward in	1	4	0
college canteen?			
Total number of parents for feedback taken- 10			
Total number of parent feedback taken for Analysis=05			



Analysis for Parents Feedback

The parents' feedback form was taken for year 2021-22. According to questionnaire, According to questionnaire, 60 % parents are very satisfied and 40 % are satisfied that this college is better for their ward as compare to other college in area. 100 % parent was satisfied with result of their ward. 20 and 80 % parent were very satisfied and satisfied respectively for subject relevance is in right way for their ward progress. 40 % parents are very satisfied and 60 % are satisfied with overall progress of their ward. 20 % parents are very satisfied and 80 % parents are satisfied for response of teacher with student. 20 and 80 % parent were very satisfied and satisfied respectively for administrative services provided by college. 20 % parents are very satisfied and 80 % not satisfied with services received for hostel. 40 % parents are very satisfied and 60 % are satisfied with services received from library. 20 and 80 % parent were very satisfied and satisfied with services received from library. 20 and 80 % parent were very satisfied and satisfied with services received by canteen. Parent Suggestion was done on regular cleaning of toilets, common room, classrooms, labs and college campus. Also use of latest technology aids in teaching (digital and smart classes).

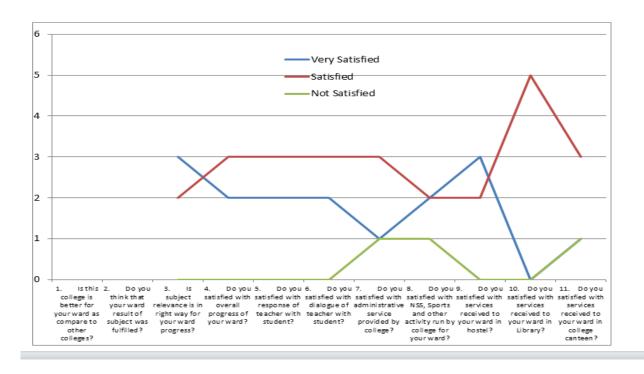
Action Taken Report

These points were discussed in the monthly staff meetings thoroughly. It has been decided that this analysis of points kept before IQAC also we kept before LMC for appropriate action. Instructions were given by authority to increase regular cleaning of toilets, common room, classrooms, labs and college campus. Also increase the use of latest technology aids in teaching (digital and smart classes).

Parents Feedback Analysis Report 2022-23

For parent feedback total 10 parents were selected for to fill the feedback form out which 5 feedback forms are taken for to prepare analysis report. The following parameters are used in feedback. Three option were given for tick in each parameter in feedback form first is for very satisfied, second for satisfied and third for not satisfied from this the analysis was done and analysis report forwarded to concerning authority for further process.

Parameters	Very	Satisfied	Not
	Satisfied		Satisfied
1. Is this college is better for your ward as compare to other	2	3	0
colleges?			
2. Do you think that your ward result of subject was fulfilled?	2	3	0
3. Is subject relevance is in right way for your ward progress?	4	1	0
4. Do you satisfied with overall progress of your ward?	3	2	0
5. Do you satisfied with response of teacher with student?	3	1	1
6. Do you satisfied with dialogue of teacher with student?	3	2	0
7. Do you satisfied with administrative service provided by	2	3	0
college?			
8. Do you satisfied with NSS, Sports and other activity run by	0	5	0
college for your ward?			
9. Do you satisfied with services received to your ward in	0	1	4
hostel?			
10. Do you satisfied with services received to your ward in	2	3	0
Library?			
11. Do you satisfied with services received to your ward in	0	5	0
college canteen?			



Analysis for Parents Feedback

The parents' feedback form was taken for year 2022-23. According to questionnaire, 40 % parent are very satisfied and 60 % parent are satisfied that this college is better for their ward as compare to other college in area. 40 % very satisfied and 60 % parent was satisfied with result of their ward. 20 and 80 % parent were very satisfied and satisfied respectively for subject relevance is in right way for their ward progress. 60 % very satisfied and 40 % parent were satisfied with overall progress of their ward. 60 % parents are very satisfied and 20 % parents are satisfied for response of teacher with student. 40 % parents are very satisfied and 60 are satisfied with administrative services provided by college. 100 % parents are satisfied with NSS, sports and other activity run by college. 20 % satisfied and 80 % not satisfied with services received for hostel. 40 % parents are very satisfied and 60 % are satisfied with services received from library. 100 % parents are very satisfied with services received by canteen. Suggestion by parent given on up gradation of library, labs and sports activity

Action Taken Report

These points were discussed in the monthly staff meetings thoroughly. It has been decided that this analysis of points kept before IQAC also we kept before LMC for appropriate action. Instructions were given by authority for up gradation of library, labs and sports activity.

Parents Feedback Analysis Report 2023-24

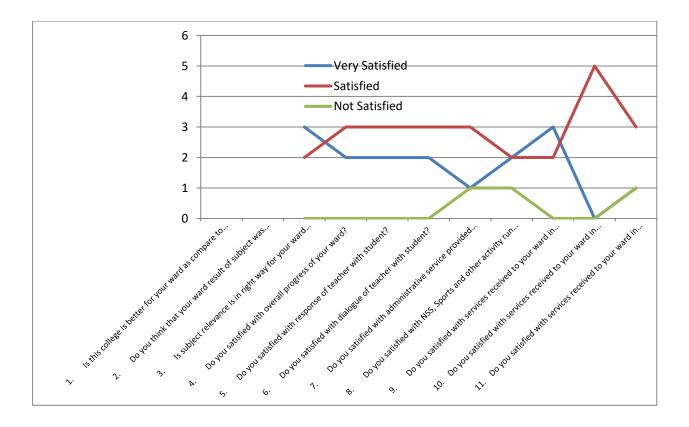
For parent feedback total 10 parents were selected for to fill the feedback form out which 5 feedback forms are taken for to prepare analysis report. The following parameters are used in feedback. Three option were given for tick in each parameter in feedback form first is for very satisfied, second for satisfied and third for not satisfied from this the analysis was done and analysis report forwarded to concerning authority for further process.

Parameters	Very	Satisfied	Not
	Satisfied		Satisfied
1. Is this college is better for your ward as compare to other	5	0	0
colleges?			
2. Do you think that your ward result of subject was fulfilled?	3	2	0
3. Is subject relevance is in right way for your ward progress?	2	3	0
4. Do you satisfied with overall progress of your ward?	2	3	0
5. Do you satisfied with response of teacher with student?	2	3	0
6. Do you satisfied with dialogue of teacher with student?	1	3	1
7. Do you satisfied with administrative service provided by	2	2	1
college?			
8. Do you satisfied with NSS, Sports and other activity run by	3	2	0
college for your ward?			
9. Do you satisfied with services received to your ward in hostel?	0	1	4
10. Do you satisfied with services received to your ward in Library?	1	3	1
11. Do you satisfied with services received to your ward in college	0	5	0
canteen?			

Analysis for Parents Feedback

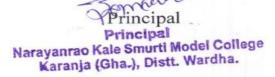
The parents' feedback form was taken for year 2023-24. According to questionnaire, 100 % parent are very satisfied that this college is better for their ward as compare to other college in area. 60 % very satisfied and 40 % parent was satisfied with result of their ward. 40 and 60 % parent were very satisfied and satisfied respectively for subject relevance is in right way for their ward progress. 40 % very satisfied and 60 % parent were satisfied with overall progress of their ward. 40 % parents are very satisfied and 60 % parents are satisfied for response of teacher with student. 40 % parents are very satisfied and 40 are satisfied and 20 % not satisfied with administrative services provided by college. 60 % parents are very satisfied and 40 are satisfied with NSS, sports and other activity run by college. 20 % parents are very satisfied and 60 are satisfied and 20 % not satisfied with services received from library. 100 % parents are satisfied with services received by canteen. According to parent more improvement is needed in college infrastructure. 20 % satisfied and 80 %

not satisfied with services received for hostel. Some parents demanded more books on newer topics in the library. They also suggested that campus should have WI-FI connectivity.



Action Taken Report

These points were discussed in the monthly staff meetings thoroughly. It has been decided that this analysis of points kept before IQAC also we kept before LMC for appropriate action. Instructions were given by authority for improvement college infrastructure, demanded books on newer topics in the library and WI-FI connectivity.



FEEDBACK ANALYSIS AND ACTION TAKEN REPORT

ON

ALUMNI

2018-19

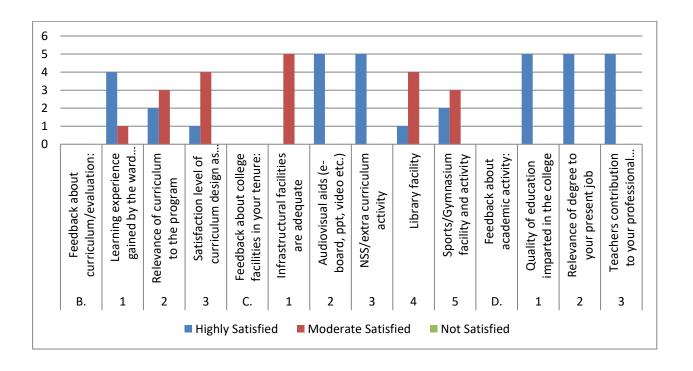
T0

2023-24

Alumni Feedback Analysis Report 2018-19

For alumni feedback total 10 alumni were randomly selected for to fill the feedback form out which 5 feedback forms are taken for to prepare analysis report. The following 11 parameters are used in feedback. Three option were given for tick in each parameter in feedback form first is for highly satisfied, second for moderate satisfied and third for not satisfied from this the analysis was done and analysis report forwarded to concerning authority for further process.

		Highly	Moderate	Not
		Satisfied	Satisfied	Satisfied
В.	Feedback about curriculum/evaluation:			
1	Learning experience gained by the ward through a curriculum			
	of the course	4	1	0
2	Relevance of curriculum to the program	2	3	0
3	Satisfaction level of curriculum design as per the requirement			
3	of employability	1	4	0
C.	Feedback about college facilities in your tenure:			
1	Infrastructural facilities are adequate	0	5	0
2	Audiovisual aids (e-board, ppt, video etc.)	5	0	0
3	NSS/extra curriculum activity	5	0	0
4	Library facility	1	4	0
5	Sports/Gymnasium facility and activity	2	3	0
D.	Feedback about academic activity:			
1	Quality of education imparted in the college	5	0	0
2	Relevance of degree to your present job	5	0	0
3	Teachers contribution to your professional growth	5	0	0



The Alumni committee has been fully functional and active to contribute its share every possible ways and means to the development of the institute. Alumni come together at the alumni meetings at regular intervals. Their opinions, suggestions and recommendations are very important in view of development of the institute. In order to improvement of the institute, the feedback forms were filled up from alumni every year.

The alumni have suggests to start new courses which will be very helpful for the rural student to take further higher education. They also advised to run some skill development programs in view of self-employment for the student, guidance cell to provide information about different courses and job opportunities for the student. The alumni has also stressed on seminar about self-employment, new technologies and information about competitive examination so that the student can mould his/her career in this corporate world. The alumni have also asked about library availability for upto night hours.

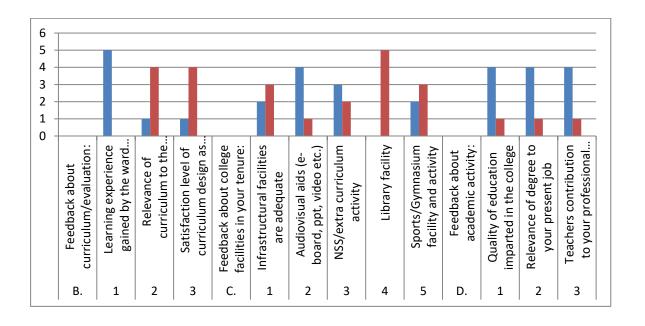
Action Taken Report

All this points mentioned above, discussed thoroughly in the monthly staff meeting. This point then put forth in the LMC meeting held this year and the appropriate action has been taken. In view of evening classes for competitive exam has been started. New value added courses was start for next year for in view of employment. Competitive exam programs were arranged for students.

Alumni Feedback Analysis Report 2019-20

For alumni feedback total 10 alumni were randomly selected for to fill the feedback form out which 5 feedback forms are taken for to prepare analysis report. The following 11 parameters are used in feedback. Three option were given for tick in each parameter in feedback form first is for highly satisfied, second for moderate satisfied and third for not satisfied from this the analysis was done and analysis report forwarded to concerning authority for further process.

		Highly	Moderate	Not
		Satisfied	Satisfied	Satisfied
В.	Feedback about curriculum/evaluation:			
1	Learning experience gained by the ward through a curriculum			
	of the course	5	0	0
2	Relevance of curriculum to the program	1	4	0
3	Satisfaction level of curriculum design as per the requirement			
3	of employability	1	4	0
C.	Feedback about college facilities in your tenure:			
1	Infrastructural facilities are adequate	2	3	0
2	Audiovisual aids (e-board, ppt, video etc.)	4	1	0
3	NSS/extra curriculum activity	3	2	0
4	Library facility	0	5	0
5	Sports/Gymnasium facility and activity	2	3	0
D.	Feedback about academic activity:			
1	Quality of education imparted in the college	4	1	0
2	Relevance of degree to your present job	4	1	0
3	Teachers contribution to your professional growth	4	1	0



The Alumni committee has been fully functional and active to contribute its share every possible ways and means to the development of the institute. Alumni come together at the alumni meetings at regular intervals. Their opinions, suggestions and recommendations are very important in view of development of the institute. In order to improvement of the institute, the feedback forms were filled up from alumni every year.

The alumni have suggests to start new PG courses which will be very helpful for the rural student to take further higher education. They also advised to run some skill development programs in view of self-employment for the student, guidance cell to provide information about different courses and job opportunities for the student. The alumni have also stressed on seminar about self-employment, new technologies and information about competitive examination, strengthen communication skills so that the student can mold his/her career in this corporate world. The alumni have also asked about library availability after college hours.

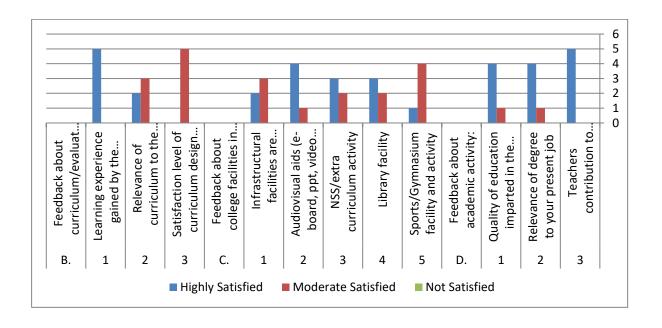
Action Taken Report

All this points mentioned above, discussed thoroughly in the monthly staff meeting. This point then put forth in the LMC meeting held this year and the appropriate action has been taken. Instruction was given by authority to start program to strengthen communication skills of students. They also advised to run some skill development programs in view of self-employment for the student, guidance cell to provide information about different courses and job opportunities for the student.

Alumni Feedback Analysis Report 2020-21

For alumni feedback total 10 alumni were randomly selected for to fill the feedback form out which 5 feedback forms are taken for to prepare analysis report. The following 11 parameters are used in feedback. Three option were given for tick in each parameter in feedback form first is for highly satisfied, second for moderate satisfied and third for not satisfied from this the analysis was done and analysis report forwarded to concerning authority for further process.

		Highly	Moderate	Not
		Satisfied	Satisfied	Satisfied
В.	Feedback about curriculum/evaluation:			
1	Learning experience gained by the ward through a curriculum			
	of the course	5	0	0
2	Relevance of curriculum to the program	2	3	0
3	Satisfaction level of curriculum design as per the requirement			
3	of employability	0	5	0
C.	Feedback about college facilities in your tenure:		,	
1	Infrastructural facilities are adequate	2	3	0
2	Audiovisual aids (e-board, ppt, video etc.)	4	1	0
3	NSS/extra curriculum activity	3	2	0
4	Library facility	3	2	0
5	Sports/Gymnasium facility and activity	1	4	0
D.	Feedback about academic activity:			
1	Quality of education imparted in the college	4	1	0
2	Relevance of degree to your present job	4	1	0
3	Teachers contribution to your professional growth	5	0	0



The Alumni committee has been fully functional and active to contribute its share every possible ways and means to the development of the institute. Alumni come together at the alumni meetings at regular intervals. Their opinions, suggestions and recommendations are very important in view of development of the institute. In order to improvement of the institute, the feedback forms were filled up from alumni every year.

They advised to run some skill development programs in view of self-employment for the student and job opportunities for the student through online mode.

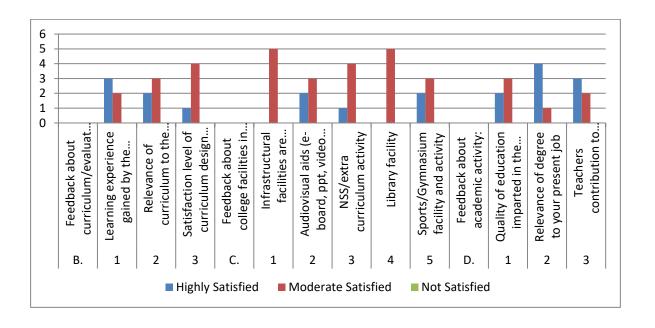
Action Taken Report

All this points mentioned above, discussed thoroughly in the monthly staff meeting. This point then put forth in the LMC meeting and the appropriate action has been taken. In view of that, the placement and guidance cell organized program on skill development, self-employment for the student and job opportunities for the student through online mode.

Alumni Feedback Analysis Report 2021-22

For alumni feedback total 10 alumni were randomly selected for to fill the feedback form out which 5 feedback forms are taken for to prepare analysis report. The following 11 parameters are used in feedback. Three option were given for tick in each parameter in feedback form first is for highly satisfied, second for moderate satisfied and third for not satisfied from this the analysis was done and analysis report forwarded to concerning authority for further process.

		Highly	Moderate	Not
		Satisfied	Satisfied	Satisfied
В.	Feedback about curriculum/evaluation:			
1	Learning experience gained by the ward through a curriculum			
	of the course	3	2	0
2	Relevance of curriculum to the program	2	3	0
3	Satisfaction level of curriculum design as per the requirement			
3	of employability	1	4	0
C.	Feedback about college facilities in your tenure:		,	
1	Infrastructural facilities are adequate	0	5	0
2	Audiovisual aids (e-board, ppt, video etc.)	2	3	0
3	NSS/extra curriculum activity	1	4	0
4	Library facility	0	5	0
5	Sports/Gymnasium facility and activity	2	3	0
D.	Feedback about academic activity:			
1	Quality of education imparted in the college	2	3	0
2	Relevance of degree to your present job	4	1	0
3	Teachers contribution to your professional growth	3	2	0



The Alumni committee has been fully functional and active to contribute its share every possible ways and means to the development of the institute. Alumni come together at the alumni meetings at regular intervals. Their opinions, suggestions and recommendations are very important in view of development of the institute. In order to improvement of the institute, the feedback forms were filled up from alumni every year.

They advised to run some skill development programs in view of self-employment for the student and job opportunities for the student. The alumni has stressed on seminar about new technologies and information about study material and examination.

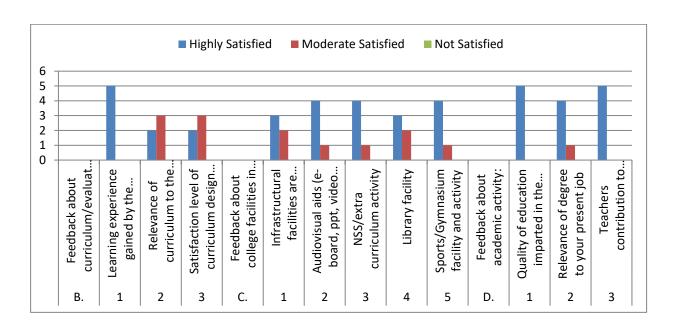
Action Taken Report

All this points mentioned above, discussed thoroughly in the monthly staff meeting. This point then put forth in the LMC meeting and the appropriate action has been taken. In view of that, the placement and guidance cell organized the campus interviews for regular and passed students.

Alumni Feedback Analysis Report 2022-23

For alumni feedback total 10 alumni were randomly selected for to fill the feedback form out which 5 feedback forms are taken for to prepare analysis report. The following 11 parameters are used in feedback. Three option were given for tick in each parameter in feedback form first is for highly satisfied, second for moderate satisfied and third for not satisfied from this the analysis was done and analysis report forwarded to concerning authority for further process.

		Highly	Moderate	Not
		Satisfied	Satisfied	Satisfied
В.	Feedback about curriculum/evaluation:			
1	Learning experience gained by the ward through a curriculum			
1	of the course	5	0	0
2	Relevance of curriculum to the program	2	3	0
3	Satisfaction level of curriculum design as per the requirement			
3	of employability	2	3	0
C.	Feedback about college facilities in your tenure:			
1	Infrastructural facilities are adequate	3	2	0
2	Audiovisual aids (e-board, ppt, video etc.)	4	1	0
3	NSS/extra curriculum activity	4	1	0
4	Library facility	3	2	0
5	Sports/Gymnasium facility and activity	4	1	0
D.	Feedback about academic activity:			
1	Quality of education imparted in the college	5	0	0
2	Relevance of degree to your present job	4	1	0
3	Teachers contribution to your professional growth	5	0	0



The Alumni committee has been fully functional and active to contribute its share every possible ways and means to the development of the institute. Alumni come together at the alumni meetings at regular intervals. Their opinions, suggestions and recommendations are very important in view of development of the institute. In order to improvement of the institute, the feedback forms were filled up from alumni every year.

The alumni have suggests to start organized guidance program in view of higher education.


Action Taken Report

All this points mentioned above, discussed thoroughly in the monthly staff meeting. This point then put forth in the LMC meeting held every year and the appropriate action has been taken. In view of that guidance program for final year student was organized for admission in higher education.

Alumni Feedback Analysis Report 2022-23

For alumni feedback total 10 alumni were randomly selected for to fill the feedback form out which 5 feedback forms are taken for to prepare analysis report. The following 11 parameters are used in feedback. Three option were given for tick in each parameter in feedback form first is for highly satisfied, second for moderate satisfied and third for not satisfied from this the analysis was done and analysis report forwarded to concerning authority for further process.

		Highly	Moderate	Not		
		Satisfied	Satisfied	Satisfied		
В.	Feedback about curriculum/evaluation:					
1	Learning experience gained by the ward through a curriculum					
1	of the course	5	0	0		
2	Relevance of curriculum to the program	2	3	0		
3	Satisfaction level of curriculum design as per the requirement					
3	of employability	2	3	0		
C.	. Feedback about college facilities in your tenure:					
1	Infrastructural facilities are adequate	3	2	0		
2	Audiovisual aids (e-board, ppt, video etc.)	4	1	0		
3	NSS/extra curriculum activity	4	1	0		
4	Library facility	3	2	0		
5	Sports/Gymnasium facility and activity	4	1	0		
D.	Feedback about academic activity:					
1	Quality of education imparted in the college	5	0	0		
2	Relevance of degree to your present job	4	1	0		
3	Teachers contribution to your professional growth	5	0	0		



The Alumni committee has been fully functional and active to contribute its share every possible ways and means to the development of the institute. Alumni come together at the alumni meetings at regular intervals. Their opinions, suggestions and recommendations are very important in view of development of the institute. In order to improvement of the institute, the feedback forms were filled up from alumni every year.

Alumni suggested running skill development programs in view of self-employment for the student, guidance cell to provide information about different courses and job opportunities for the student. The alumni has also stressed on seminar about self-employment, new technologies and information about competitive examination so that the student can mold his/her career in this corporate world.

Action Taken Report

All this points mentioned above, discussed thoroughly in the monthly staff meeting. This point then put forth in the LMC meeting held every year and the appropriate action has been taken. Instruction were given by authority to start skill development programs in view of self-employment organized seminar about self-employment, new technologies and information about competitive examination.

FEEDBACK ANALYSIS AND ACTION TAKEN REPORT

ON

STUDENT

2018-19

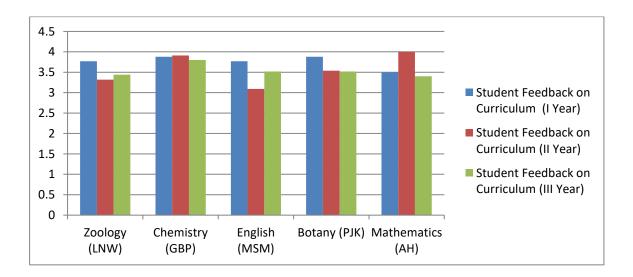
T0

2022-23

Student Feedback on Curriculum Analysis Report 2018-19

The student's feedback form of each teaching faculty taken for every academic session about the syllabus review. The student feedback form is very important to strengthen the quality of teaching-learning environment and to look for opportunities to improve teacher's performance in classroom engagement with student to bring excellence in teaching and learning process. In student feedback there is total 7 question are involved regarding syllabus such as how is the syllabus?, background of benefit of course?, was the course easy or difficult to understand, how much was the syllabus covered in the class?, what is your opinion for library material and facility? And to what extent were you able to get material for the prescribed readings? Each year 5 student for each class was selected for feedback by each teacher for all subject teaching in college from Art, Commercee and Science stream. Out of which 5 subject selected for student curriculum analysis. From the questionnaire, 4 scale analysis was calculated 0 to 1.50 unsatisfactory, 1.50 to 2 Satisfactory, 2 to 3 Good and 3 to 4 point is very good.

Sr. No.	Name of Subject (Teacher)	(I Year)	(II Year)	(III Year)
1	Zoology (LNW)	3.77	3.32	3.44
2	Chemistry (GBP)	3.88	3.91	3.80
3	English (MSM)	3.77	3.09	3.52
4	Botany (PJK)	3.88	3.54	3.52
5	Mathematics (AH)	3.50	4	3.40



Zoology rating on 0 to 4 point scale 3.32 to 3.77 point, Chemistry rating on 0 to 4 point scale 3.80 to 3.91 point, English rating on 0 to 4 point scale 3.32 to 3.77 point, botany rating on 0 to 4 point scale was 3.52 to 3.88 point and mathematics rating on 0 to 4 point scale 3.40 to 4 point

respectively. All this subject rating was given above 3 upto 4 by students indicating very satisfaction in four point scale. The overall conclusion of the collected feedback about syllabus and course content is analyzed. It is concluded that the student are very satisfied with the depth of the course content, extent of coverage of course and learning values in terms of knowledge, concept skill, analytical abilities of the teacher. The student had appreciated the teachers of the institute for applicability of real life relevance, communicative skills and relevance to additional source material like library and internet. The student also agreed to the accessibility of the teacher to motivate student for further study, discussion outside class and ability design to tests/assignment/examinations/projects to evaluate students understanding of the course. Student demand strengthening of extracurricular activities.

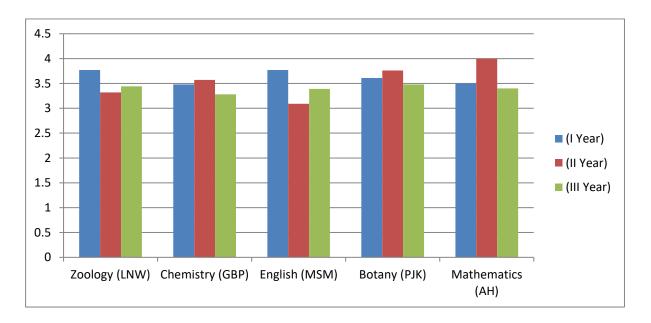
Action Taken Report

All this point has been discussed in monthly staff meeting and the review about syllabus and course content have been taken from each faculty. This point then put forth in the LMC meeting held every year. Formal instructions were circulated to all the constituent colleges through competent authority to ensure the conduct of interdepartmental arts and sports competitions.

Student Feedback on Curriculum Analysis Report 2019-20

Last year procedure was used for collection of feedback and analysis feedback.

Sr. No.	Name of Subject	(I Year)	(II Year)	(III Year)
	(Teacher)			
1	Zoology (LNW)	3.62	3.29	3.48
2	Chemistry (GBP)	3.48	3.60	3.41
3	English (MSM)	3.61	3.09	3.39
4	Botany (PJK)	3.61	3.76	3.48
5	Mathematics (AH)	3.50	4	3.40



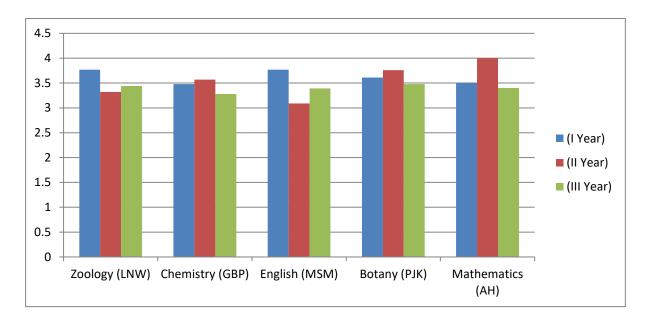
On 0 to 4 point scale zoology rating 3.29 to 3.62, Chemistry 3.41 to 3.60, English 3.09 to 3.61, botany 3.48 to 3.76 and mathematics 3.40 to 4 point respectively. All this subject rating was given above 3 up to 4 by students indicating very satisfaction in four point scale. The overall conclusion of the collected feedback about syllabus and course content is analysed. It is concluded that the student are very satisfied with the depth of the course content, extent of coverage of course and learning values in terms of knowledge, concept skill, analytical abilities of the teacher. The student had appreciated the teachers of the institute for applicability of real life relevance, communicative skills and relevance to additional source material like library and internet. The student also agreed to the accessibility of the teacher to motivate student for further study, discussion outside class and ability to design tests/assignment/examinations/projects to evaluate students understanding of the course. Students emphasized on more industry visits, study tour and field visit based on the courses.

All this point has been discussed in monthly staff meeting and the review about syllabus and course content have been taken from each faculty. This point then put forth in the LMC meeting held during year. Formal instructions were circulated to all the constituent colleges through competent authority for addressing the issue of organizing more industry visits, study tour and field visit periodically based on the courses conducted.

Student Feedback on Curriculum Analysis Report 2020-21 (Online)

Last year procedure was used for collection of feedback and analysis feedback through online mode.

Sr. No.	Name of Subject	(I Year)	(II Year)	(III Year)
	(Teacher)			
1	Zoology (LNW)	3.77	3.32	3.44
2	Chemistry (GBP)	3.48	3.57	3.28
3	English (MSM)	3.77	3.09	3.39
4	Botany (PJK)	3.61	3.76	3.48
5	Mathematics (AH)	3.50	4	3.40



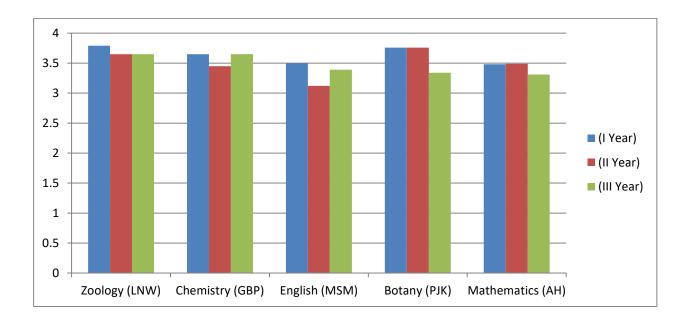
On 0 to 4 point scale zoology rating 3.32 to 3.77, Chemistry 3.28 to 3.57, English 3.09 to 3.77, botany 3.48 to 3.76 and mathematics 3.48 to 3.76 point respectively. The overall conclusion of the collected feedback about syllabus and course content is analysed. It is concluded that the student are satisfied with the depth of the course content, extent of coverage of course and learning values in terms of knowledge, concept skill, analytical abilities of the teacher. The student had appreciated the teachers of the institute for applicability of real life relevance, communicative skills and relevance to additional source material like library and internet. The student also agreed to the accessibility of the teacher to motivate student for further study, discussion outside class and ability to design tests/assignment/examinations/projects to evaluate students understanding of the course. Student suggested more teaching on online mode due with use of different online platform.

All this point has been discussed in monthly staff meeting and the review about syllabus and course content have been taken from each faculty. This point then put forth in the LMC meeting held every year. Teaching was done with online mode through different platform like zoom, whatsapp, you tube, audio and video etc.

Student Feedback on Curriculum Analysis Report 2021-22

The students feedback form of each teaching faculty taken for every academic session about the syllabus review. The student feedback form is very important to strengthen the quality of teaching-learning environment and to look for opportunities to improve teacher's performance in classroom engagement with student to bring excellence in teaching and learning process. In student feedback there is total 7 question are involved regarding syllabus such as how is the syllabus?, background of benefit of course?, was the course easy or difficult to understand, how much was the syllabus covered in the class?, what is your opinion for library material and facility? And to what extent were you able to get material for the prescribed readings? On this questions each year 5 student for each class was selected for feedback by each teacher. From the questionnaire 4 scale analysis was calculated 0 to 1.50 unsatisfactory, 1.50 to 2 Satisfactory, 2 to 3 Good and 3 to 4 point is very good.

Sr. No.	Name of Subject	(I Year)	(II Year)	(III Year)
	(Teacher)			
1	Zoology (LNW)	3.79	3.65	3.65
2	Chemistry (GBP)	3.65	3.45	3.65
3	English (MSM)	3.50	3.12	3.39
4	Botany (PJK)	3.76	3.76	3.34
5	Mathematics (AH)	3.48	3.49	3.31



On 0 to 4 point scale zoology rating 3.65 to 3.79, Chemistry 3.45 to 3.65, English 3.12 to 3.50, botany 3.34 to 3.76 and mathematics 3.31 to 3.49 point respectively. The overall conclusion of the collected feedback about syllabus and course content was analyzed. It is concluded that the student are very satisfied with the depth of the course content, extent of coverage of course and learning values in terms of knowledge, concept skill, analytical abilities of the teacher. The student had appreciated the teachers of the institute for applicability of real life relevance, communicative skills and relevance to additional source material like library and internet. The student also agreed to the accessibility of the teacher to motivate student for further study, discussion outside class and ability to design tests/assignment/examinations/projects to evaluate students understanding of the course. Student Suggested for greater use of ICT in teaching learning process.

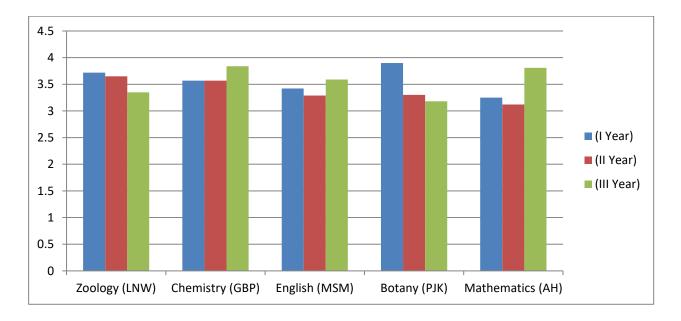
Action Taken Report

All this point has been discussed in monthly staff meeting and the review about syllabus and course content have been taken from each faculty. This point then put forth in the LMC meeting held this year. Formal instructions were circulated to all teaching staff through competent authority for organizing workshops, seminar for effective use of ICT by teachers.

Student Feedback on Curriculum Analysis Report 2022-23

The students feedback form of each teaching faculty taken for every academic session about the syllabus review. In student feedback there is total 7 question are involved regarding syllabus such as how is the syllabus?, background of benefit of course?, was the course easy or difficult to understand, how much was the syllabus covered in the class?, what is your opinion for library material and facility? And to what extent were you able to get material for the prescribed readings? On this questions each year 5 student for each class was selected for feedback by each teacher. From the questionnaire 4 scale analysis was calculated 0 to 1.50 unsatisfactory, 1.50 to 2 Satisfactory, 2 to 3 Good and 3 to 4 point is very good.

Sr. No.	Name of Subject	(I Year)	(II Year)	(III Year)
	(Teacher)			
1	Zoology (LNW)	3.72	3.65	3.35
2	Chemistry (GBP)	3.57	3.57	3.84
3	English (MSM)	3.42	3.29	3.59
4	Botany (PJK)	3.90	3.30	3.18
5	Mathematics (AH)	3.25	3.12	3.81



On 0 to 4 point scale zoology rating 3.35 to 3.72, Chemistry 3.57 to 3.84, English 3.29 to 3.59, botany 3.18 to 3.90 and mathematics 3.12 to 3.81 point respectively. The overall conclusion of the collected feedback about syllabus and course content is analysed. It is concluded that the student are very satisfied with the depth of the course content, extent of coverage of course and learning values in terms of knowledge, concept skill, analytical abilities of the teacher. The student had appreciated the teachers of the institute for applicability of real life relevance, communicative skills and

relevance to additional source material like library and internet. The student also agreed to the accessibility of the teacher to motivate student for further study, discussion outside class and ability to design tests/assignment/examinations/projects to evaluate students understanding of the course. Student Suggested for greater use of ICT in teaching learning process.

Action Taken Report

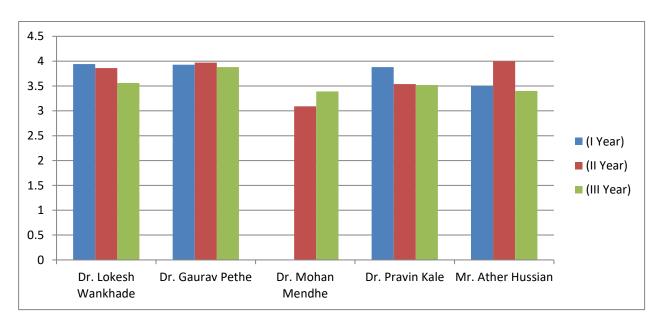
All this point has been discussed in monthly staff meeting and the review about syllabus and course content have been taken from each faculty. This point then put forth in the LMC meeting held this year. Formal instructions were circulated to all teaching staff through competent authority for organizing workshops, seminar for effective use of ICT by teachers.

Student Feedback on Teacher Analysis Report 2018-19

Student's feedback form of each teaching faculty taken for every academic session about the on teachers. In student feedback there is total 9 question are involved regarding teachers. Each year 5 student for each class was selected for feedback by each teacher. From the questionnaire 4 scale analysis was calculated 0 to 1.50 point for unsatisfactory, 1.50 to 2 for Satisfactory, 2 to 3 for Good and 3 to 4 point is for very good.

The nine parameters are used in feedback questionnaire related to teacher. Like knowledge base of the teacher, communication skills of teacher, sincerity and commitment of teacher, teachers ability to integrate course material with environment and other issue to provide a broader perspective, his ability to integrate content with other courses, accessibility of the teacher in and out of the class, ability to design quiz's, test assignment, examination and projects to evaluate students understanding of the courses and provision of sufficient time for feedback by teacher. Overall marking of teacher is ranges from 3.09 to 4 point that is used for high in three point scale which is used for very well. Student suggested more ICT based lecture should be taken on these subjects and for more educational visit

Sr. No.	Name of Subject (Teacher)	(I Year)	(II Year)	(III Year)
1	Dr. Lokesh Wankhade	3.94	3.86	3.56
2	Dr. Gaurav Pethe	3.93	3.97	3.88
3	Dr. Mohan Mendhe	377	3.09	3.39
4	Dr. Pravin Kale	3.88	3.54	3.52
5	Mr. Ather Hussian	3.50	4	3.40



All this point has been discussed in monthly staff meeting and the review about syllabus and course content have been taken from each faculty. This point then put forth in the LMC meeting held this year. Formal instructions were circulated to all teaching staff through competent authority for taking more ICT based lectures should be taken on these subjects and for more educational visit arrangement for sutdents.

Principal
Principal
Narayanrao Kale Smurti Model College
Karanja (Gha.), Distt. Wardha.

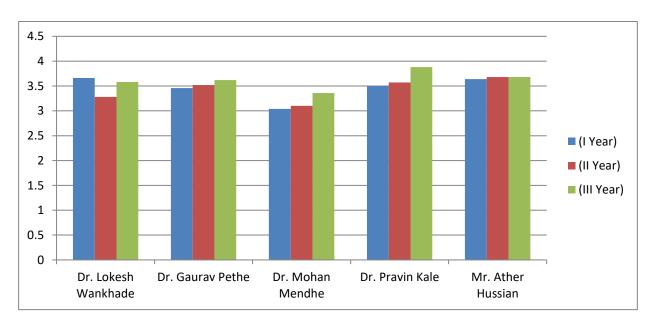
54 | Page

Student Feedback on Teacher Analysis Report 2019-20

The students feedback form of each teaching faculty taken for every academic session about the syllabus review. In student feedback there is total 9 question are involved regarding teachers. Each year 5 student for each class was selected for feedback by each teacher. From the questionnaire 4 scale analysis was calculated 0 to 1.50 point for unsatisfactory, 1.50 to 2 for Satisfactory, 2 to 3 for Good and 3 to 4 point is for very good.

The nine parameters are used in feedback questionnaire related to teacher. Like knowledge base of the teacher, communication skills of teacher, sincerity and commitment of teacher, teachers ability to integrate course material with environment and other issue to provide a broader perspective, his ability to integrate content with other courses, accessibility of the teacher in and out of the class, ability to design quiz's, test assignment, examination and projects to evaluate students understanding of the courses and provision of sufficient time for feedback by teacher. Overall marking of 5 selected teachers was ranging from 3.04 to 4 point that is used for high in three point scale which is used for high satisfaction of student. Student suggested arranged more seminar, competition, quize related to this subject and for more field visits

Sr. No.	Name of Subject (Teacher)	(I Year)	(II Year)	(III Year)
1	Dr. Lokesh Wankhade	3.66	3.28	3.58
2	Dr. Gaurav Pethe	3.46	3.52	3.62
3	Dr. Mohan Mendhe	3.04	3.10	3.36
4	Dr. Pravin Kale	3.50	3.57	3.88
5	Mr. Ather Hussian	3.64	3.68	3.68



All this point has been discussed in monthly staff meeting and the review about syllabus and course content have been taken from each faculty. This point then put forth in the LMC meeting held this year. Formal instructions were circulated to all teaching staff through competent authority for taking arranged more seminar, competition, quiz related to this subject and arranged more field visits.

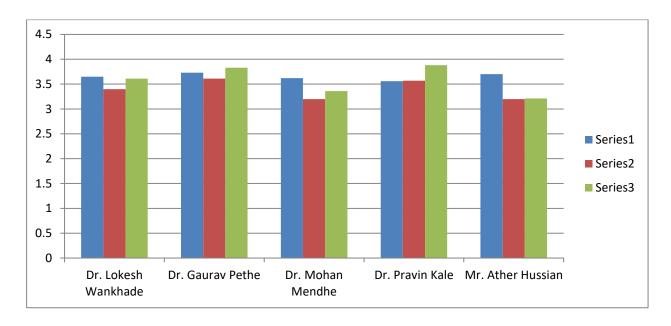
.

Student Feedback on Teacher Analysis Report 2020-21

The student's feedback form of each teaching faculty taken for every academic session about the syllabus review. In student feedback there is total 9 question are involved regarding teachers. Each year 5 student for each class was selected for feedback by each teacher. From the questionnaire 4 scale analysis was calculated 0 to 1.50 point for unsatisfactory, 1.50 to 2 for Satisfactory, 2 to 3 for Good and 3 to 4 point is for very good.

The nine parameters are used in feedback questionnaire related to teacher. Like knowledge base of the teacher, communication skills of teacher, sincerity and commitment of teacher, teachers ability to integrate course material with environment and other issue to provide a broader perspective, his ability to integrate content with other courses, accessibility of the teacher in and out of the class, ability to design quiz's, test assignment, examination and projects to evaluate students understanding of the courses and provision of sufficient time for feedback by teacher. Overall marking of 5 selected teachers was ranges from 3.20 to 3.88 point that is used for high in three point scale which is used for high satisfaction of student. Student suggested for arranged online teaching for them.

Sr. No.	Name of Subject (Teacher)	(I Year)	(II Year)	(III Year)
1	Dr. Lokesh Wankhade	3.65	3.40	3.61
2	Dr. Gaurav Pethe	3.73	3.61	3.83
3	Dr. Mohan Mendhe	3.62	3.20	3.36
4	Dr. Pravin Kale	3.56	3.57	3.88
5	Mr. Ather Hussian	3.70	3.20	3.21



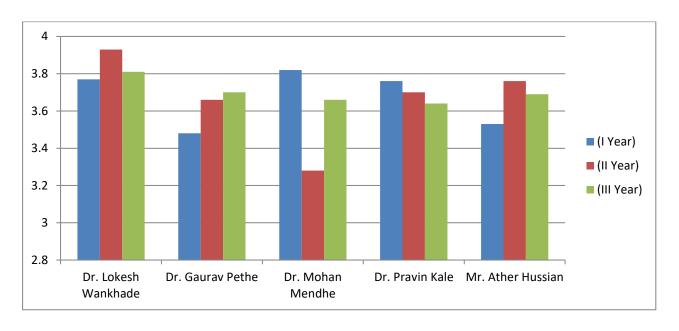
All this point has been discussed in monthly staff meeting and the review about syllabus and course content have been taken from each faculty. This point then put forth in the LMC meeting held this year. Formal instructions were circulated to all teaching staff through competent authority for arranged online teaching for students.

Student Feedback on Teacher Analysis Report 2021-22

The students feedback form of each teaching faculty taken for every academic session about the syllabus review. In student feedback there is total 9 question are involved regarding teachers. Each year 5 student for each class was selected for feedback by each teacher. From the questionnaire 4 scale analysis was calculated 0 to 1.50 point for unsatisfactory, 1.50 to 2 for Satisfactory, 2 to 3 for Good and 3 to 4 point is for very good.

The nine parameters are used in feedback questionnaire related to teacher. Like knowledge base of the teacher, communication skills of teacher, sincerity and commitment of teacher, teachers ability to integrate course material with environment and other issue to provide a broader perspective, his ability to integrate content with other courses, accessibility of the teacher in and out of the class, ability to design quiz's, test assignment, examination and projects to evaluate students understanding of the courses and provision of sufficient time for feedback by teacher. Overall marking of 5 selected teachers was ranges from 3.28 to 3.93 point that is used for high in three point scale that is high satisfaction of student. Students emphasized on more industry visits based on the courses.

Sr. No.	3	(I Year)	(II Year)	(III Year)
	(Teacher)			
1	Dr. Lokesh Wankhade	3.77	3.93	3.81
2	Dr. Gaurav Pethe	3.48	3.66	3.70
3	Dr. Mohan Mendhe	3.82	3.28	3.66
4	Dr. Pravin Kale	3.76	3.70	3.64
5	Mr. Ather Hussian	3.53	3.76	3.69



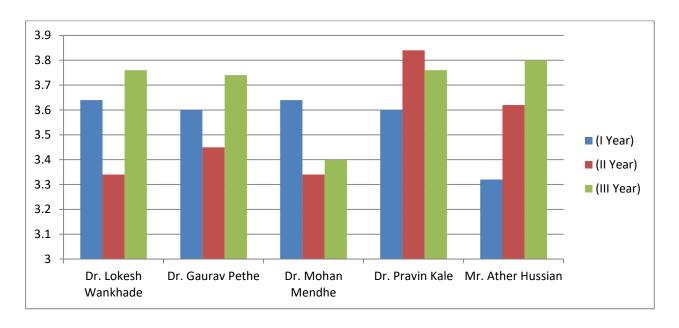
All this point has been discussed in monthly staff meeting and the review about syllabus and course content have been taken from each faculty. This point then put forth in the LMC meeting held this year. Formal instructions by concerning authority were circulated for addressing the issue of organizing more industry visits periodically based on the courses conducted.

Student Feedback on Teacher Analysis Report 2022-23

The student's feedback form of each teaching faculty taken for every academic session about the syllabus review. In student feedback there is total 9 question are involved regarding teachers. Each year 5 student for each class was selected for feedback by each teacher. From the questionnaire 4 scale analysis was calculated 0 to 1.50 point for unsatisfactory, 1.50 to 2 for Satisfactory, 2 to 3 for Good and 3 to 4 point is for very good.

The nine parameters are used in feedback questionnaire related to teacher. Like knowledge base of the teacher, communication skills of teacher, sincerity and commitment of teacher, teachers ability to integrate course material with environment and other issue to provide a broader perspective, his ability to integrate content with other courses, accessibility of the teacher in and out of the class, ability to design quiz's, test assignment, examination and projects to evaluate students understanding of the courses and provision of sufficient time for feedback by teacher. Overall marking of 5 selected teachers was ranges from 3.32 to 3.84 point that is used as high in three point scale, that is high satisfaction of student. Student suggested to organize preparation program for entrance exam for admission higher education in this subjects and provide future prospective of subject.

Sr. No.	Name of Subject (Teacher)	(I Year)	(II Year)	(III Year)
1	Dr. Lokesh Wankhade	3.64	3.34	3.76
2	Dr. Gaurav Pethe	3.60	3.45	3.74
3	Dr. Mohan Mendhe	3.64	3.34	3.40
4	Dr. Pravin Kale	3.60	3.84	3.76
5	Mr. Ather Hussian	3.32	3.62	3.80



All this point has been discussed in monthly staff meeting and the review about syllabus and course content have been taken from each faculty. This point then put forth in the LMC meeting held this year. Formal instructions by concerning authority were circulated for organize preparation program for entrance exam for admission higher education in this subjects and provide information of each subject future prospective.

FEEDBACK ANALYSIS AND ACTION TAKEN REPORT

ON

TEACHER (FACUTY)

2018-19

T0

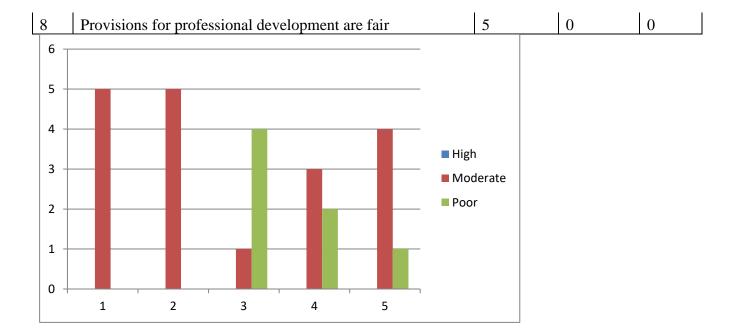
2023-24

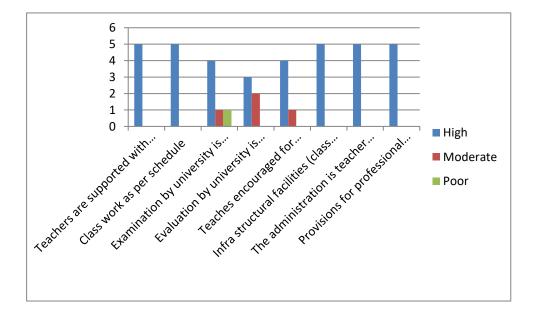
Faculty Feedback Analysis Report 2018-19

For faculty feedback total 10 faculty member were selected for to fill the feedback form out which 5 feedback forms is taken for to prepare analysis report. Two part were separated in questionnaire first is depends on curriculum and second part is on teaching, learning, evaluation and research. Three option were given for tick in each parameter in feedback form first is for very satisfied (high), second for satisfied (moderate) and third for not satisfied (poor) from this the analysis was done and analysis report forwarded to concerning authority for further process.

Teacher feedback on curriculum 100 % of teacher in favor of very satisfied with teaching and Learning objectives are clear. 80 % teachers think that curriculum and syllabus are well organized and 20 % think it is moderate. 100 % think there is provision to update curriculum time to time. 60 % highly and 40 % teacher moderately in favor of curriculum has good balance between theory and practical. . 60 % highly and 40 % teacher moderately in favor on reference books are relevant, updated and appropriate. 100 % teacher thinks that they are supported with adequate learning resources. 100 % teacher thinks that class work as per schedule. Examination by university is effective according to 80 % and moderately effective by 20 %. According to 60 % highly and 40 % moderately effective evaluation by university. Teaches encouraged for organize, participate in seminar/workshop/conference etc the result is 80 and 20 %t for high and moderate respectively. 100 % teacher inside for infrastructural facility is high. According to 100 % teacher in select high for administration is teacher friendly and provisions for professional development are fair. Suggestions from teacher to include emerging research and practical application needs in the syllabus.

Α.	Feedback about curriculum:	High	Moderate	Poor
1	Teaching and Learning objectives are clear	5	0	0
2	Curriculum and syllabus are well organized	4	1	0
3	Provisions to update curriculum time to time	5	0	0
4	Curriculum has good balance between theory and practical	3	2	0
5	Reference books are relevant, updated and appropriate	3	2	0
В.	Feedback about teaching/learning/evaluation/research:	High	Moderate	Poor
1	Teachers are supported with adequate learning resources	5	0	0
2	Class work as per schedule	5	0	0
3	Examination by university is effective	4	1	1
4	Evaluation by university is effective	3	2	0
5	Teaches encouraged for organize/participate in seminar/workshop/conference etc.	4	1	0
6	Infra structural facilities (class room/teachers room/ toilet etc) available in the department	5	0	0
7	The administration is teacher friendly	5	0	0





All this point has been discussed in monthly staff meeting and the review about syllabus and course content have been taken from each faculty. This point then put forth in the LMC meeting held this year. Formal instructions by concerning authority were circulated for organize preparation program for entrance exam for admission higher education in this subjects and provide information of each subject future prospective.

Faculty Feedback Form Analysis Report 2019-20

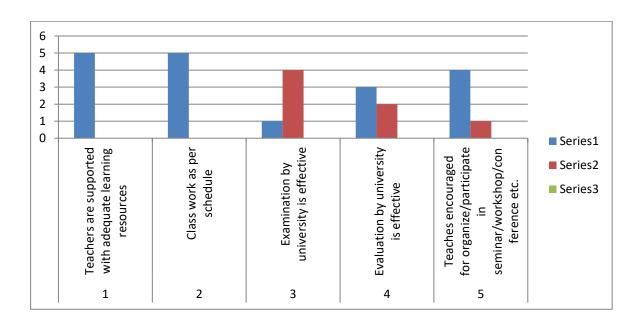
For faculty feedback total 10 faculty member were selected for to fill the feedback form out which 5 feedback forms is taken for to prepare analysis report. Two part were separated in questionnaire first is depends on curriculum and second part is on teaching, learning, evaluation and research. Three option were given for tick in each parameter in feedback form first is for very satisfied (high), second for satisfied (moderate) and third for not satisfied (poor) from this the analysis was done and analysis report forwarded to concerning authority for further process.

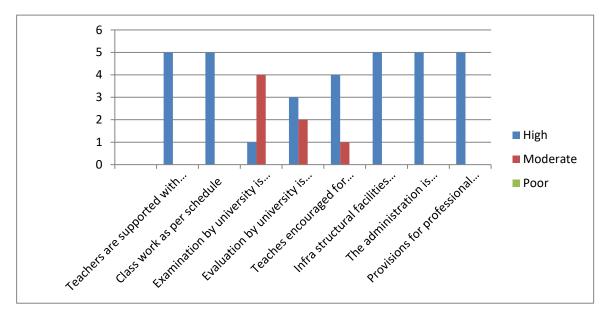
Teacher feedback on curriculum 100 % of teacher in favor of very satisfied with teaching and Learning objectives are clear. 100 % teachers think that curriculum and syllabus are well organized. 80 % and 20 % teacher think there is provision to update curriculum time to time is high and moderate respectively. 60 % highly and 40 % teacher moderately in favor of curriculum has good balance between theory and practical. . 60 % highly and 40 % teacher moderately in favor on reference books are relevant, updated and appropriate. 100 % teacher thinks that they are supported with adequate learning resources. 100 % teacher thinks that class work as per schedule. Examination by university is high effective according to 100 %. According to 60 % highly and 40 % moderately effective evaluation by university. 100 % teachers selects high for encouraged for organize, participate in seminar/workshop/conference, infrastructural facility and administration is teacher friendly and provisions for professional development are fair. Suggestions are from teacher to arranged more teacher training for greater use of ICT in teaching learning process

		High	Moderate	Poor
A.	Feedback about curriculum:			
1	Teaching and Learning objectives are clear	5	0	0
2	Curriculum and syllabus are well organized	5	0	0
3	Provisions to update curriculum time to time	4	1	0
4	Curriculum has good balance between theory and practical	3	2	0
5	Reference books are relevant, updated and appropriate	3	2	0

В.	Feedback about teaching/learning/evaluation/research:			
1	Teachers are supported with adequate learning resources	5	0	0
2	Class work as per schedule	5	0	0
3	Examination by university is effective	1	4	0
4	Evaluation by university is effective	3	2	0
5	Teaches encouraged for organize/participate in seminar/workshop/conference etc.	4	1	0
6	Infra structural facilities (class room/teachers room/ toilet etc) available in the department	5	0	0

7	7	The administration is teacher friendly	5	0	0
8	8	Provisions for professional development are fair	5	0	0





All this point has been discussed in monthly staff meeting and the review about syllabus and course content have been taken from each faculty. This point then put forth in the LMC meeting held this year. Formal instructions by concerning authority were circulated for to arranged more teacher training for greater use of ICT in teaching learning process

Faculty Feedback Form Analysis Report 2020-21

For faculty feedback total 10 faculty member were selected for to fill the feedback form out which 5 feedback forms is taken for to prepare analysis report. Two part were separated in questionnaire first is depends on curriculum and second part is on teaching, learning, evaluation and research. Three option were given for tick in each parameter in feedback form first is for very satisfied (high), second for satisfied (moderate) and third for not satisfied (poor) from this the analysis was done and analysis report forwarded to concerning authority for further process.

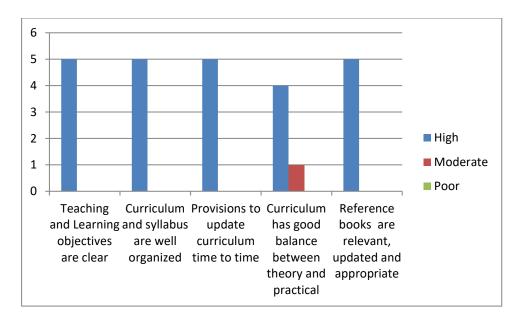
Teacher feedback on curriculum 100 % of teacher in favor of very satisfied with teaching and Learning objectives are clear, curriculum and syllabus are well organized, provision to update curriculum time to time and reference books are relevant, updated and appropriate. 80 % highly and 20 % teacher moderately in favor of curriculum has good balance between theory and practical.

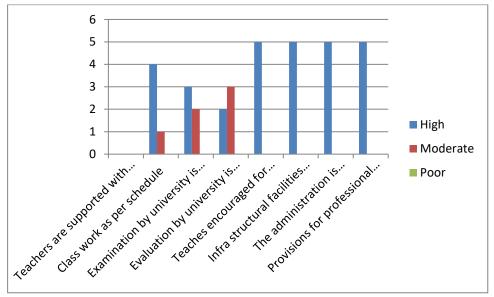
100 % teacher selected high option for selected the for supported with adequate learning resources, encouraged for organize/participate in seminar/workshop/conference etc., Infra structural facilities (class room/teachers room/ toilet etc) available in the department, administration is teacher friendly and Provisions for professional development are fair. By 80 % teacher class work as per schedule selected high and same will be moderately think by 20 % teachers. 50 % each teacher selected high and moderate respectively for effective examination and effective evaluation. Suggestions from teacher for online extension lectures should be organised as much as possible for the holistic development of the students.

Α.	Feedback about curriculum:	High	Moderate	Poor
1	Teaching and Learning objectives are clear	5	0	0
2	Curriculum and syllabus are well organized	5	0	0
3	Provisions to update curriculum time to time	5	0	0
4	Curriculum has good balance between theory and practical	4	1	0
5	Reference books are relevant, updated and appropriate	5	0	0

B.	Feedback about teaching/learning/evaluation/research:	High	Moderate	Poor
1	Teachers are supported with adequate learning resources	5	0	0
2	Class work as per schedule	4	1	0
3	Examination by university is effective	3	2	0
4	Evaluation by university is effective	2	3	0
5	Teaches encouraged for organize/participate in seminar/workshop/conference etc.	5	0	0
	•	3	U	U
6	Infra structural facilities (class room/teachers room/ toilet etc) available in the department	5	0	0

7	The administration is teacher friendly	5	0	0
8	Provisions for professional development are fair	5	0	0





All this point has been discussed in monthly staff meeting and the review about syllabus and course content have been taken from each faculty. This point then put forth in the LMC meeting held this year. Formal instructions by concerning authority were circulated for online extension lectures should be organised as much as possible for the holistic development of the students.

Faculty Feedback Form Analysis Report 2021-22

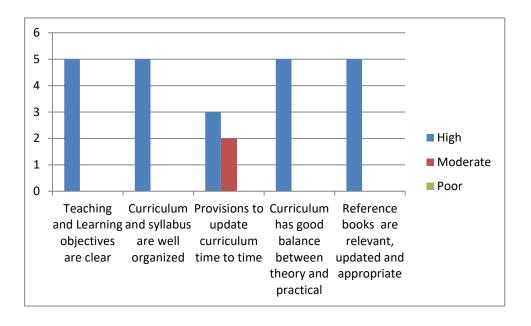
For faculty feedback total 10 faculty member were selected for to fill the feedback form out which 5 feedback forms is taken for to prepare analysis report. Two part were separated in questionnaire first is depends on curriculum and second part is on teaching, learning, evaluation and research. Three option were given for tick in each parameter in feedback form first is for very satisfied (high), second for satisfied (moderate) and third for not satisfied (poor) from this the analysis was done and analysis report forwarded to concerning authority for further process.

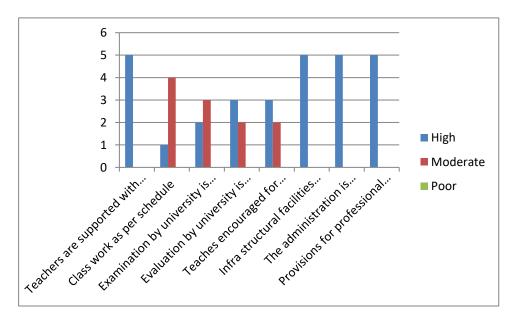
100 % high option selected by teacher for teaching and learning objectives are clear, curriculum and syllabus are well organized, and reference books are relevant, updated and appropriate and curriculum has good balance between theory and practical For provision to update curriculum time to time 60 % selected high and 40 % selected moderate option.

100 % teacher selected high option for selected the for supported with adequate learning resources, Infra structural facilities, administration is teacher friendly and Provisions for professional development are fair. 60 % high and 40 % moderate selection for Evaluation by university is effective and Teaches encouraged for organize/participate in seminar/workshop/conference etc. . 40 % high and 60 % moderate selection for evaluation by university is effective. 20 % high and 80 % moderate selection by teacher on class work as per schedule. Teacher suggested providing consistent and increased opportunities for the development, learning and research for the faculty.

A.	Feedback about curriculum:	High	Moderate	Poor
1	Teaching and Learning objectives are clear	5	0	0
2	Curriculum and syllabus are well organized	5	0	0
3	Provisions to update curriculum time to time	3	2	0
4	Curriculum has good balance between theory and practical	5	0	0
5	Reference books are relevant, updated and appropriate	5	0	0
В.	Feedback about teaching/learning/evaluation/research:	High	Moderate	Poor
1	Teachers are supported with adequate learning resources	5	0	0
2	Class work as per schedule	1	4	0
3	Examination by university is effective	2	3	0
4	Evaluation by university is effective	3	2	0

5	Teaches encouraged for organize/participate in seminar/workshop/conference etc.	3	2	0
6	Infra structural facilities (class room/teachers room/toilet etc) available in the department	5	0	0
7	The administration is teacher friendly	5	0	0
8	Provisions for professional development are fair	5	0	0





All this point has been discussed in monthly staff meeting and the review about syllabus and course content have been taken from each faculty. This point then put forth in the LMC meeting held this year. Formal instructions by concerning authority were circulated for providing consistent and increased opportunities for the development, learning and research for the faculty.

Faculty Feedback Form Analysis Report 2022-23

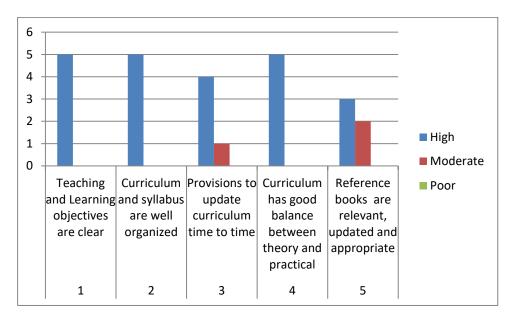
For faculty feedback total 10 faculty member were selected for to fill the feedback form out which 5 feedback forms is taken for to prepare analysis report. Two part were separated in questionnaire first is depends on curriculum and second part is on teaching, learning, evaluation and research. Three option were given for tick in each parameter in feedback form first is for very satisfied (high), second for satisfied (moderate) and third for not satisfied (poor) from this the analysis was done and analysis report forwarded to concerning authority for further process.

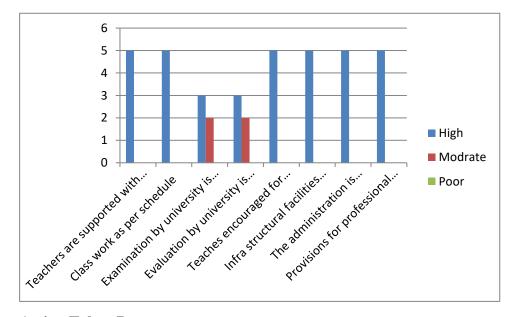
100 % high option selected by teacher for teaching and learning objectives are clear, curriculum and syllabus are well organized, curriculum has good balance between theory and practical, Teachers are supported with adequate learning resources, Class work as per schedule Teaches encouraged for organize/participate in seminar/ workshop/ conference etc., Infra structural facilities (class room/teachers room/ toilet etc) available in the department, the administration is teacher friendly, provisions for professional development are fair. 80 % teacher selected high and 20 % teacher selected moderate option for provisions to update curriculum time to time. 60 % teacher selected high and 40 % teacher selected moderate option for reference books are relevant, updated and appropriate, examination and evolution by university is effective. Teacher demanded update of college website periodically and provide more information for students

		High	Moderate	Poor
Α.	Feedback about curriculum:			
1	Teaching and Learning objectives are clear	5	0	0
2	Curriculum and syllabus are well organized	5	0	0
3	Provisions to update curriculum time to time	4	1	0
4	Curriculum has good balance between theory and practical	5	0	0
5	Reference books are relevant, updated and appropriate	3	2	0

В.	Feedback about teaching/learning/evaluation/research	ı:		
1	Teachers are supported with adequate learning			
1	resources	5	0	0
2	Class work as per schedule	5	0	0
3	Examination by university is effective	3	2	0
4	Evaluation by university is effective	3	2	0

5	Teaches encouraged for organize/participate in seminar/ workshop/ conference etc.	5	0	0
6	Infra structural facilities (class room/teachers room/toilet etc) available in the department	5	0	0
7	The administration is teacher friendly	5	0	0
8	Provisions for professional development are fair	5	0	0





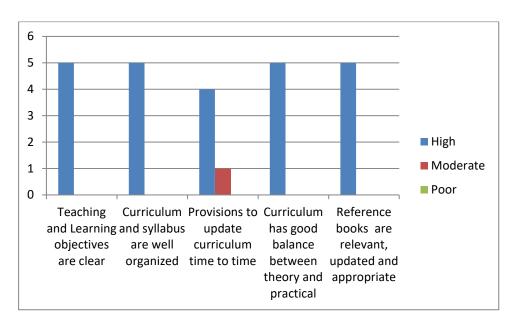
All this point has been discussed in monthly staff meeting and the review about syllabus and course content have been taken from each faculty. This point then put forth in the LMC meeting held this year. Formal instructions by concerning authority were circulated for update of college website periodically and provide more information for students

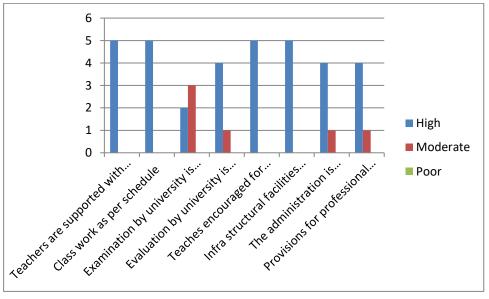
Faculty Feedback Form Analysis 23-24

For faculty feedback total 10 faculty member were selected for to fill the feedback form out which 5 feedback forms is taken for to prepare analysis report. Two part were separated in questionnaire first is depends on curriculum and second part is on teaching, learning, evaluation and research. Three option were given for tick in each parameter in feedback form first is for very satisfied (high), second for satisfied (moderate) and third for not satisfied (poor) from this the analysis was done and analysis report forwarded to concerning authority for further process. 80 % teacher selected high and 20 % teacher selected moderate option for Evaluation by university is effective. The administration is teacher friendly and Provisions for professional development are fair. 40 % teacher selected high and 20 % teacher selected moderate option for Examination by university is effective. Teacher suggested for to increase ICT based classroom, computer and printing to each department.

		High	Moderate	Poor
A.	Feedback about curriculum:			
1	Teaching and Learning objectives are clear	5	0	0
2	Curriculum and syllabus are well organized	5	0	0
3	Provisions to update curriculum time to time	4	1	0
4	Curriculum has good balance between theory and practical	5	0	0
5	Reference books are relevant, updated and appropriate	5	0	0

В.	Feedback about teaching/learning/evaluation/research	1:		
1	Teachers are supported with adequate learning			_
	resources	5	0	0
2	Class work as per schedule	5	0	0
3	Examination by university is effective	2	3	0
4	Evaluation by university is effective	4	1	0
5	Teaches encouraged for organize/participate in			
5	seminar/ workshop/ conference etc.	5	0	0
6	Infra structural facilities (class room/teachers room/			
U	toilet etc) available in the department	5	0	0
7	The administration is teacher friendly	4	1	0
8	Provisions for professional development are fair	4	1	0





All this point has been discussed in monthly staff meeting and the review about syllabus and course content have been taken from each faculty. This point then put forth in the LMC meeting held this year. Formal instructions by concerning authority were circulated for update of college website periodically and provide more information for students

